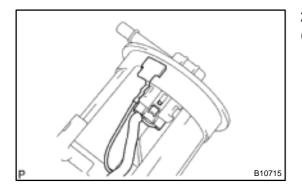
SF19H-01

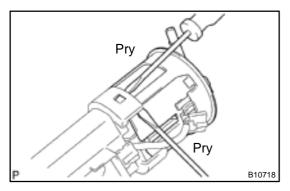
REMOVAL

1. REMOVE FUEL PUMP AND SENDER GAUGE AS-SEMBLY FROM FUEL TANK (See page SF-12)



2. REMOVE FUEL SUCTION PLATE

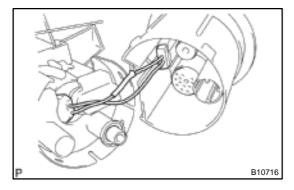
(a) Disconnect the fuel sender gauge connector and ground plate.



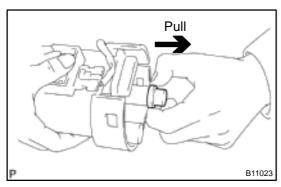
(b) Using 2 screwdrivers, pry out the fuel suction plate.

NOTICE:

Be careful not to damage the suction support and fuel suction plate.



(c) Disconnect the fuel pump connector.



3. REMOVE FUEL PRESSURE REGULATOR

- (a) Pull out the pressure regulator.
- (b) Remove the O-ring from the pressure regulator.

2000 MR2 (RM760U)

Author: Date: 663